Richard Nixon Presidential Library Contested Materials Collection Folder List

<u>Box Number</u>	Folder Number	Document Date	<u>No Date</u>	<u>Subject</u>	Document Type	Document Description
41	7	7/15/1972		Campaign	Book	Copy of Sindlinger's Saturday Report, Political Confidence, #13, released by Sindlinger & Company: Marketing & Opinion Research, titled "Public Opinion Guideline: The 1972 Democratic Convention." 22pgs
41	7	7/7/1972		Campaign	Memo	To: Alexander P. Butterfield From: Gordon Strachan RE: Celebrities
41	7	2/10/1972		Campaign	Memo	To: Larry Higby From: Gordon Strachan RE: Memo to: Gordon Strachan From: W. Richard Howard RE: Sindlinger poll showing "nobody could beat RN if the elections were held today." 3pgs
41	7	2/2/1972		Campaign	Newspaper	Article from Columbus Dispatch by The Associated Press titled "Poll Predicts Nixon Victory."
41	7	7/25/1972		Campaign	Memo	To: Clark MacGregor From: Charles Colson RE: Sindlinger Poll Data. Poll Data from July 24, 1972 attached. 3pgs
41	7	8/14/1972		Campaign	Memo	To: Chuck Colson From: Gordon Strachan RE: Teeter's analysis of the Sindlinger survey on voter apath. Memo To: H.R. Haldeman From: Robert M. Teeter RE: Turnout and Interest in Election and State Reports attached. 8pgs

Box Number	Folder Number	Document Date	<u>No Date</u>	<u>Subject</u>	Document Type	Document Description
41	7	8/30/1972		Campaign	Memo	To: Gordon Strachan From: Dick Howard RE: For Your Information RE: Sindlinger's Saturday Report - Talk About. "42 Days of What Is Being Talked About" issue #5 booklet attached. 9pgs
41	7	8/26/1972		Campaign	Book	Sindlinger's Saturday Report, Political Confidence, SPC #19, released by Sindlinger & Company: Marketing & Opinion Research, titled "What Is Coming In Future Reports In This Series." 8pgs
41	7	7/14/1972		Campaign	Report	Summary of Continuous and Daily Political Confidence Nationwide interviews from July 14 through August 28, 1972, by Sindlinger & Company, Inc, feat seven dimensions of voting. 4pgs
41	7	7/14/1972		Campaign	Report	Summary of Continuous and Daily Political Confidence Nationwide interviews from July 14 through August 24, 1972, by Sindlinger & Company, Inc, feat seven dimensions of voting. 4pgs
41	7	8/25/1972		Campaign	Report	Summary of Continuous and Daily Political Confidence Nationwide interviews from August 25 through Monday, August 28, 1972, by Sindlinger & Company, Inc, feat seven dimensions of voting. 4pgs



Harvard & Yale Avenues, Swarthmore, Pennsylvania, 19081 215/544-8260

Public Opinion Guideline: The 1972 Democratic Convention

To prepare for this Public Opinion Guideline for the 1972 Democratic Convention, Sindlinger & Company has been conducting nationwide political interviewing for one year since July 8, 1971.

Since February 10th of this year, interviewing has been on a daily and continuous basis. For this presentation, data are based upon the past 40 days (May 31-July 9) just prior to the opening of the Democratic Convention today in Miami.

During the 40-day period --- six separate surveys with the same question sequences have been utilized with a total sample size of 12,568 U.S. adults (18 years & older) within 48 states, selected at random on a very scientific basis. The same sample technique is used for Sindlinger's Weekly Economic Service.

Of the total sample of 12,568 nationwide interviews, 2,219 were conducted prior to the June 6th primaries, and 10,349 after the primaries, covering the past 33 days. Data are reported separately for back survey periods --- 33 in total since last July.

Presented here are summary guidelines for the 1972 Democratic Convention based upon the largest scientific public opinion sampling ever conducted prior to a political convention. . . 10,349 for the 33 days prior to July 10, 1972.

- ... This special Saturday POLITICAL CONFIDENCE report is in seven parts.
- ... Refer to the back page for table of contents reference.
- ... This issue was especially prepared for the Janeway Seminar in New York on July 20, 1972.

I... Almost every other adult thinks McGovern will be nominated by the **Democrats**

For most of the past 33 days - about half of all U.S. adults think the Democrats will nominate McGovern at their convention.

Based upon July 6-9 nationwide interviews ----0. . . 5 10 15 20 25 30 35 40 45 50

60 65 70 75 55

53.5% think McGovern will be nominated

The copy on this page was prepared for a 10 A.M. press conference on July 10th where nation 165 wide interviewing through July 9th was included.

ADMINISTRATIVELY CONFIDENTIAL

July 7, 1972

MEMORANDUM FOR:

FROM:

SUBJECT:

ALEXANDER P. BUTTERFIELD GORDON STRÁCHAN Celebrities

You may be interested in reviewing Higby's comments on the Caldiero memo on Celebrities. I reviewed the comments with Ray today and indicated to him that we considered him the one man responsible for Celebrities and that these were merely suggestions for his consideration and implementation. The matter which I did not cover with him appears on Page 3 -that is, Larry's comments to get him out from under Porter and working for Magruder directly. I covered this matter with Magruder personally today and Caldiero will now report directly to Magruder and not through Porter.

I have covered with Caldiero your role regarding Celebrities and the relationship with Taft Schreiber.

I would appreciate your comments on the Caldiero memorandum so that we can get the Celebrities project in an agreed upon form for implementation.

GS/jb

Where's the report to

Тне	WHITE	House
v	ASHING	TON

Date: 2/10

TO:

LARRY HIGBY

FROM: GORDON STRACHAN

.

. • •

*

Per your request.

The actual figures appear on the page marked with a paper clip.



4

MEMORANDUM FOR GORDON STRACHAN

FROM: W. RICHARD HOWARD

FOR YOUR INFORMATION

POLITICS

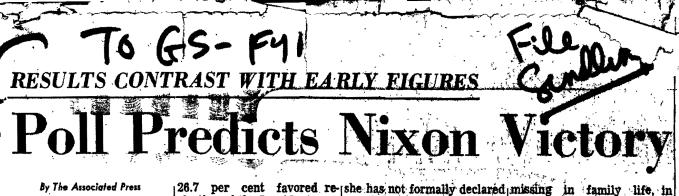
A Sindlinger poll shows "nobody could beat RN if the elections were held today. RN received 48.6% of the vote, Muskie, 13.9%; HHH 7.1% and EMK, 7%.

Refuting speculation he might run for Congress, Bob Finch said he won't return to California until "after RN is re-elected."...AP says demonstrators at the GOP convention will find San Diego puts "on a friendly front -- and 7,000 police." Picketing will be permitted. Mayor Wilson said the city will be a gracious host, but "will be ready for trouble."

In a report in <u>Monitor</u>, <u>CQ</u> says that for the second consecutive year Southern MC's supported RN more often than any other part of the country. Support was bi-partisan, says <u>CQ</u>, but Southern Dems were the only regional group of that party that went along with RN a majority of the time. 8 Senate Dems. supporting RN were Southerners, all with clout, while the most frequent GOP oppenent was Hatfield, who differed with RN on 55% of the votes -the 1st time a GOP solon has opposed RN over half the time. Cong. supported RN in '71 about as often as in the 1st two years, with RN winning 75% of votes in '71, compared to 77% in '70 and 74% in '69.

Gov. Evans on CBS AM News said RN has his support, is in good shape, and only an international blow-up or decline in the economy could hurt him. Evans thinks neither are likely. Evans doesn't oppose VP Agnew and doesn't expect a change on the ticket. Evans also said the Admin is still for welfare reform and he denied his enthusiasm for the concept has declined. Details are always a problem in bills, said the Gov.

Mundt will be asked to yield some of his last major vestiges of office to open three good attention-getting Committee seats for GOP Senators facing re-election. Mundt's surprised aides said the GOP caucus move hadn't been discussed with the Senator to their knowledg



national opinion poll A says if an election were held today President Nixon would be re-elected by a narrow margin.

Inc. Sindlinger Co. of Pa., Swarthmore, said it polled 954 men and 1,035 across the country women after Nixon's Jan. 25 disclosure of his latest peace initiatives.

NEARLY two-thirds of those interviewed said they believed the President was doing his best to end the war, and 50.6 per cent said they would vote to re-elect they him now. Only \$6.7 per cent said they opposed Nixon; 24.9 per cent were undecided and 7.7 per cent said they did not vote.

Albert Sindlinger, presi-dent of the polling firm, said the figures released Tuesday contrast with a similar poll July that showed only

Man Held In Lieu Of \$30,000 Bond

John Carl Farley, 21, of 3090 Bellwood Ct., Apt. 4, arrested at his home wais about noon Tuesday on charges of burglary, grand larceny and breaking and entering.

FARLEY WAS held in City Prison in lieu of \$30,000 bond authorized by Municipal Court Judge G. W. Fais. He is scheduled for arraignment Wednesday.

He is accused of burglarizing the Charles McEadden home at 405 N. Virginia Lee Rd. on Jan. 29 and stealing \$767 worth of stereo gear.

FARLEY IS also charged with breaking into the Vir-

per election of the President.

When put up against a full field of possible contenders, Nixon polled 48.6 per cent with Sen. Edmund S. Muskie of Maine leading Democratic on the GOP ballot. of Maine leading Democratic hepefuls with 13.9 per cent, followed by Sen. Hubert H. Humphrey of Minnesota, 7.1 per cent; Sen. Edward M. Kennedy of Massachusetts, 7 per cent; and Gov. George C. Wallace of Alabama and Mayor John V. Lindsay of New York, 2.4 per cent each.

Other candidates and potential candidates received only a fraction of 1 per cent each.

MEANWHILE, SEN. Kennedy's office said the Massachusetts Democrat would withdraw his name from the chusetts April 4 Wisconsin presiden-tial primary ballot. Kennedy, who insists he is not a candidate, was among 13 Democrats and three Republicans whose names were placed on the ballot by a bipartisan

nominating committee. Those listed may have their names removed if they file disclaimers by Feb. 29. Kennedy earlier removed his name from the Massachusetts

and Florida primary ballots. In addition to Kennedy, Democratic candidates named in Wisconsin are Muskie, Humphrey, Wallace, Lindsay, Sens. George Mc-Govern of South Dakota, Henry M. Jackson of Wash-ington, Vance Hartke of Indiana, former Sen. Eugene J. McCarthy of Minnesota, Mayor Sam Yorty of Los Angeles and Reps. Shirley Chisholm of New York, Wilbur D. Mills of Arkansas and Patsy Mink

of Hawaii. THOUGH often MILLS, mentioned as a possible contender, has not announced his candidacy, and Mrs. ginia McMillian apartment at steps to enter her in the Richard E. Guggenheim re-3032 Bellwood Ct. on Jan. 28. Oregon primary, although ported.

her candidacy.

Tuesday included:

JACKSON -- Speaking to the Tiger Bay political club pens and collecting cigars. At in Miami, Sen: Jackson said a news conference, he called the Demonstrate the relation of the relation of the collection of the relation of the rel in Miami, Sen Jackson said a news conference, he called the Democratic party should the value added tax "another lead "a taxpayers' revolt" tax, and that's not going to against a federal tax system that leaves millionaires taxfree while wage-earners carry the burden.

He called the Nixon administration's consideration of a value-added tax — "a sales tax in disguise" — "absurd when closing major income tax loopholes could produce \$20 billion in new revenues." The suggested value-added tax is designed to produce \$16 billion.

MUSKIE - The Maine son ator said listening to teenag-ers in a Fort Lauderdale, Fia., drug rehabilitation cen-ter tell him how they kicked the habit gave him "the warmest, most encouraging feeling I have had for a long,

long time." "What you are learning," Muskie told the young people, "is something we have to learn throughout this counsomething we've for troops without our prisoners al. I There is something trý gotten.

Three Receive Liquor Permits The Ohio Department of Liquor Control has insued per-mits to Oceans II, at 131 E. Gay St., the Dat Wan Restaurant at 31 W. Long St. and the Japaness Steak House at 270 E. Town St. to serve drinks on Sundays, from 1


school life and in community life. You can't legislate this problem "

HUMPHREY - The Min nesota senator visited cigar Activities of the candidates factories and restaurants, in Latin and Negro areas of Tampa, Fla., handing out solve the problem."

> LINDSAY Mayor Charles Evers of Fayette, Miss., has launched a cam-paign to send pro-Lindsay delegates from Mississippi to the Democratic National Convention in July, Lindsay's New York campaign office announced.

YORTY -- The. conservative mayor continued his campaign through New Hampshire telling votene the government must use its taxes to support local programs rather than using deficit spending which he said re-sults in inflated prices.

le HARTKE - The senator 1 called President Nixon's latest peace proposal "the same bein one LBJ proposed" and said he could foresee the possibil. Milit. ity of "a new Dunkirk-- the · Mit sudden withdrawl of all our







July 25, 1972

MEMORANDUM FOR:

CLARK MACGREGOR

N.R. Halden

FROM:

SUBJECT:

Sindlinger Poll Data

CHARLES COLSON

Attached is some Sindlinger data which is very interesting. It is a detailed analysis of what appeared in Saturday morning's News Summary. I asked for it because the News Summary report was very confusing. This is startling. Of those who want Nixon to be elected, less than 60% plan to vote. Of those who want McGovern elected, 90% intend to vote.

This data could indicate several things according to Sindlinger: 1) our people are complacent, 2) a lot of Democrats "want" us to be elected but simply are not going to bother to vote or will express their protest to McGovern by not voting, 3) or a combination of both.

Sindlinger believes with careful analysis that a profile can be drawn of those who do not plan to vote but who want Nixon elected. According to Sindlinger they should be our target voters.

If you would like this pursued, let me know,

Sindlinger made one final point that I thought was very interesting. The percentage of those who own stock who are supporting McGovern is higher than the national average. At some point Sindlinger believes they will be faced with a very difficult decision to either support McGovern on the war issue or vote according to their own pooketbooks. He believes there can be a sizeable defection in this group from McGovern as the campaign progresses.

SINDLINGER DATA July 24, 1972

QUESTION #7:

Speaking for yourself ---do you want McGovern or Nixon to be elected in November?

	Sample	Percent	Projection
McGovern	512	27.1	36,965,000
Nixon	947	50.2	68,437,000
Undecided	296	15.5	21,166,000
No Opinion	135	7.2	9,761,000

QUESTION #10:

Do you, yourself, NOW plan to vote in November?

	Sample	Percent	Projection
0			_
Yes	1053	55.7	75,991,000
No	539	28.4	38,718,000
Don't know/Undec.	159	8.4	11,515,000
No Opinion	139	7.5	10,105,000

10 a.

to vote

If yes (1053), and you say you will vote for ---?

.

McGovern	464	44.1	33,495,000
Nixon	558	53.0	40,273,000
Undecided	25	2.3	1,774,000
No Opinion	6	0.6	449,000

Of those in Question	#7 who	want McGov	vern to be elected:
Registered/Plan to vote for McGovern	464	90.7	33, 477, 000
Do not plan to vote	20	3.9	1,445,000
Undecided on plan	28	5.4	1,992,000

.

· · ·

Of those in Question #7 v	vho <u>want</u>	Nixon to b	e elected:
Registered/Plan to vote for Nixon	558	58.8	40,266,000
Do not plan to vote	279	29.6	20,244,000 (Democrats and Inds)
Undecided on plan to	110	11.6	7,922,000
vote			

Notes:

.

.

- --total base McGovern has is running about 34,000,000 --- 21 million of that base are doves.
- --average for stockownership in the United States is about 29-30% of all adults owning stock
- --among 20 million doves 1) primarily in metropolitican areas in suburbs, higher than average educated, much higher average income and stock ownership is near 40%.

٠

. • • .

.

THE WHITE HOUSE Date: 8/14 Chuck Colson GORDON STRACHAN FROM: Bob acked me to seno Yon Bob TEEter's Analysis of the Sindinger survey on voter apartny. (note to Cuc was typed)

7

.

Committee for the Re-election of the President

DETERMINED TO BE AN

ADMINISTRATIVE MARKING MEMORANDUM E.O. 12065, Section 6-102 By_Confride_NARS, Date_5-22-80

CONFIDENTIAL/EYES ONLY

MEMORANDUM FOR:	MR. H. R. HALDEMAN
FROM:	ROBERT M. TEETER
SUBJECT:	Turnout and Interest in Election

As requested this memorandum will outline our early conclusions on the question of turnout for the November election, and will evaluate some of the Sindlinger findings on this subject.

Generally speaking we think it is impossible to accurately measure turnout so early in the election. We believe that the data will be much more reliable after the conventions and closer to election day. Data on turnout taken from surveys is usually not reliable until six to eight weeks before an election. The volatile nature of public events such as the Eagleton affair may cause this to be particularly true this election year.

Our second wave of campaign polls does not bear out the same conclusion reached by Sindlinger. In all of the states surveyed except Michigan, New Jersey, and Pennsylvania, Nixon voters are slightly more interested in having their candidate win and slightly more Nixon voters indicate they will definitely vote. This is in line with traditional Republican voting patterns. That is, Republicans turn out at a higher rate than Democrats. In Michigan, New Jersey and Pennsylvania interest in the Presidential candidates and the probability for voting by Nixon and McGovern voters is about equal. The figures for all states surveyed are attached.

From our aggregated figures of all states studied, the President runs better than McGovern with those who will definitely vote and those who care very much about their candidate being elected. With those who have little interest in the election, McGovern leads the President by a slight margin.

۰.

		1/		
Interest in Election	Nixon	McGovern	Undecided	Total
Definitely Vote - Care Very Much	52%	39%	9%	100% (4732)
Definitely Not Vote - Don't Care Much	42	45	13	100% (478)
Total	50	41	9	100% (3255)

Conclusions

Our data does not confirm the Sindlinger finding but it may simply be too early for an accurate measure of the effect of turnout. It is generally accepted by the press and political pros, however, that McGovern's support is narrower and has much more intense interest in their desire to have McGovern elected. This intensity may be due to the small size of the McGovern base of support. The Sindlinger finding is not evident in the data and our surveys show that exactly the opposite may be true. It may be somewhat in error because of his sampling method. The Sindlinger sample includes all adults while our surveys were only conducted with registered voters except in the case of those aged 18 to 24 where we interviewed persons intending to register. The different samples could account for the great disparity between our data and Sindlinger's finding.

CONFIDENTIAL/EYES ONLY

1 / Figures taken from the aggregated state surveys.

. * •

() Indicates sample size.

· ·

1

۰. ,

4

	Presiden	tial Vote
ALABAMA	Nixon	McGovern
Care very much	88%	80%
Care somewhat	8	14
Don't care much (1/	3	4
Don't care at all	1	1
Definitely vote	90%	82%
Probably vote	8	14
May vote	1	3
Probably not vote	*	0
Will not vote	*	1
CALIFORNIA		
Care very much	81%	77%
Care somewhat	14	18
Don't care much	2	3
Don [*] t care at all	0	1
Definitely vote	94%	91%
Probably vote	4	6
May vote	2.	2
Probably not vote	*	1
Will not vote	*	1
CONNECTICUT		
Care very much	81%	81%
Care somewhat	17	15
Don't care much	1	4
Don't care at all	1	*
Definitely vote	93%	87%
Probably vote	5	8
May vote	*	3
Probably not vote	*	1.
Will not vote	1	1

_1/ Interest in having candidate of choice elected

	Presidential Vote	
ILLINOIS	Nixon	McGovern
Care very much	79%	70%
Care somewhat	18	21
Don't care much	3	5
Don't care at all	1	1
Definitely vote	90%	88%
Probably vote	8	9
May vote	1	2
Probably not vote	*	1
Will not vote	0	*
INDIANA		
Care very much	79%	64%
Care somewhat	16	23
Don't care much	4	9
Don't care at all	1	3
Definitely vote	86%	80%
Probably vote	12	15
May vote	2	3
Probably not vote	*	*
Will not vote	0	0
MARYLAND		
Care very much	83%	74%
Care somewhat	12	21
Don't care much	4	3
Don't care at all	1	2
Definitely vote	86%	85%
Probably vote	12	11
May vote	1	2
Probably not vote	0	*
Will not vote	1	0

*

• •

,

· .

.

•

	Preside	ential Vote
MISSOURI	Nixon	McGovern
Care very much	82%	79%
Care somewhat	15	15
Don't care much	2	5
Don't care at all	0	1
Definitely vote	87%	84%
Probably vote	10	11
May vote	3	3
Probably not vote	0	1
Will not vote	*	0
NEW YORK		
Care very much	80%	76%
Care somewhat	13	18
Don't care much	4	4
Don't care at all	1	2
Definitely vote	89%	81%
Probably vote	6•	13
May vote	4	3
Probably not vote	0	*
Will not vote	、 *	1
OHIO		
Care very much	78%	72%
Care somewhat	18	21
Don't care much	2	5
Don't care at all	*	*
Definitely vote	92%	82%
Probably vote	7	15
May vote	, 1	3
Probably not vote	1	õ
Will not vote	ō	*
	-	

•

•

.

~

	Preside	ntial Vote
PENNSYLVANIA	Nixon	McGovern
Care very much	81%	79%
Care somewhat	14	15
Don't care much Don't care at all	3 2	4 2
Definitely vote	88%	88%
Probably vote	9	9
May vote	2	3
Probably not vote	1	*
Will not vote	1	0
NEW JERSEY		
Care very much	78%	71%
Care somewhat	16	22
Don't care much	3	2
Don't care at all	2	3
Definitely vote Probably vote May vote Probably not vote Will not vote	86% . 11 2 *	86% 10 2 1 1
MICHIGAN		
Care very much	74%	79%
Care somewhat	20	17
Don't care much	6	2
Don't care at all	1	1
Definitely vote	89%	88%
Probably vote	9	8
May vote	2	2
Probably not vote	*	1
Will not vote	0	0

• •

,

.

.

· · · · · · ·

	<u>Pres</u> ide	ential Vote
OREGON	Nixon	McGovern
Care very much	83%	81%
Care somewhat	13	15
Don't care much	2	3
Don't care at all	1	*
Definitely vote	94%	91%
Probably vote	4	7
May vote	*	1
Probably not vote	*	*
Will not vote	*	*
TEXAS		
Care very much	80%	73%
Care somewhat	15	20
Don't care much	2	3
Don't care at all	*	1
Definitely vote	81% .	80%
Probably vote	14	12
May vote	3	4
Probably not vote	0	1
Will not vote	0	0
WASHINGTON		
Care very much	85%	75%
Care somewhat	11	17
Don't care much	2	5
Don't care at all	*	1
Definitely vote	91%	85%
Probably vote	5	13
May vote	2	1
Probably not vote	*	1
Will not vote	2	0

,

•

*

. • •

.

August 30, 1972 William RDON STRACT

۰.

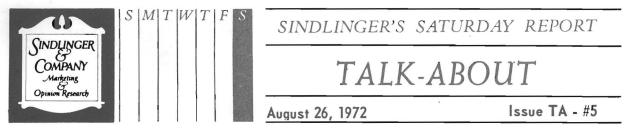
4

FOR: GORDON STRACHAN

.

FROM: DICK HOWARD

FYI



Harvard & Yale Avenues, Swarthmore, Pennsylvania, 19081 215/544-8260

42 Days OF What Is Being Talked About

During the first forty-two days since July 14 when the question sequence was added to all Sindlinger basic client interviewing for this weekly report series, 13,992 adults 18 years and older were asked when they last talked about politics. Of these, 8,553 or 61 percent replied that they had talked about politics at some time during the week prior to being interviewed.

Each day's past weektalk-about is broken down to the day of the week of pasttalkabout. These data are part of this report series, as shown by the daily tabulations in each issue. Thus, as the chart on page 44 shows, the number of adults that talk about politics daily varies by events and by day of week. Based upon the first six weeks for this report series . . . Sunday is also a day of rest for political talk-about.

VOLUME OF TALK-ABOUT

Each day when a male or female respondent reports that he/she has talked about politics during the week prior to interview---our interviewers record the date of this last political talk-about so that talk-about subjects can be tied in with major events as shown on the back page.

In This Issue	and the second se
Quality of Talk-About and What Is Talk-About page	34
What Is Being Talked About for Five Periods in Past 42 Days, by Sex:	
I. 6 days from July 14-19 right after Democratic convention	35
II. 15 days from July 19-August 2, including the Eagleton Affair period	36
III. 8 days from August 3-10 during which time Shriver was named VP candidate "	37
IV. 7 days from August 11-17	38
V. 7 days from August 18-24	39
Summary Trend of What Is Being Talked About	40
Volume of Talk-About	42
Daily Talk-About for Past Week	43
Chart on Daily Talk-About for Past 42 Days	45
Over 50 Years of Talk-About	45

33



Harvard & Yale Avenues, Swarthmore, Pennsylvania, 19081 215/544-8260

How McGovern Blundered By Dropping Eagleton (First 35 Days) p	ages	294-295
McGovern Popularity Slips Among Youth	"	296-297
The 7 Dimensions By Sex		
Survey #40Friday/MondayAugust 18-21	"	298-299
" #41Tuesday/ThursdayAugust 22-24	66	300-301
Cumulative First 42 Days of Campaign	""	302-303
Survey #40 & 41 Combined for Week August 18-24	"	304-305
Summary Table on The 7 Dimensions.	"	306-307

In This Issue

What Is Coming In Future Reports In This Series

Nationwide daily and continuous 7 Dimension interviewing for this 1972 Political Confidence report series started on July 14, the final day of the Democratic Convention in Miami.

For the first 42 days of this election campaign through August 25, following the close of the Republican convention, also in Miami, a total of 13,992 adults 18 years and older have been interviewed for this 7 Dimension report series, an average of 333 daily.

From now to election eve, the daily average will continue at about this rate.

Daily interviews are tabulated and presented in this weekly report series on the following basis:

- I. <u>For each Friday through Monday</u> for Tuesday reporting on our TV Spot Network, with key data telephoned each Tuesday (now to 36 stations).
- II. For each Tuesday through Thursday, for Friday reporting.
- III. Also each Friday, the past week's data are combined (Friday through Thursday) for telephoning to the TV Spot Network.
- IV. And each Friday the past week's data are added to the previous week's data for cumulative reporting.

(continued on back page) 293

SHEET #1

,

SINDLINGER'S DIMENSION CONCEPT ON POLITICS

.

SUMMARY OF CONTINUOUS AND DAILY POLIT INTERVIEWING FROM JULY 14 THROUGH AUG SINDLINGER & COMPANY, INC. OF SWARTHMO

						-		•			
	Survey Number	35		36A		Cumulative 35 thru 36 A		37	<u> </u>	38	
	Report Page Reference For Data By Sex	226, 227 in	#16	270, 271		238, 239		272, 273	in #17	274, 275 i	n #17
	Sample Size	4,103		2,257		6,360		1,224		1,889	
	Dates of Nationwide Interviewing		luly 14 luly 26		July 25 July 31		uly 14 uly 31		Ausust 1 August 4	SAT – A THURS– A	lugust 5 lugust 10
	Major Event	Eagleton II vealed July		Eagleton On July 3	Withdrawl 11	While Eagle VP Candida		Search Or President	n For Vice	Shriver Is N President	ow Vice
			Number (000)	Percent	Number (000)	Percent	Number (000)	Percent	Number (000)	Percent	Number (000)
	DIMENSION #1 WHO	I SELF WAN	T TO B	e elect	ED AS NE	EXT PRES	DENT				
	Base - All Adults 18 and older 😱	100.0 1	36,329	100.0	136,329	100.0	136,329	100.0	136,329	100.0	136,329
	McGovern Nixon Undecided*	49.5	38,942 67,499 29,888	28.2 51.6 20.2	38,462 70,338 27,529	28.4 50.2 21.4	38,770 68,502 29,057	23.4 51.7 24.9	31,841 70,516 33,972	22.9 50.4 26.7	31,259 68,749 36,321
	DIMENSION #2	THINK OT	HERS WA	T							
	McGovern Nixon Undecided*	50.9	33,196 69,374 33,759	24.8 54.1 21.1	33,843 73,722 28,764	24.5 52.0 23.5	33,423 70,912 31,994	22.3 51.8 25.9	30,352 70,555 35,422	22.1 48.6 29.3	30,145 66,271 39,823
•	DIMENSION #3WHO	THINK WIL	L ACTU	ALLY BE	ELECTE	D.					
	NcGovern Nixon Undecided*	55.3	34,389 75,349 26,591	24.8 57.1 18.1	33,813 77,901 24,615	25.1 55.9 19.0	34,184 76,255 25,890	11.9 65.5 22.6	16,169 89,316 30,754	10.2 68.7 21.1	13,857 93,702 28,770
Γ	Registered and Plan to Vote in November	56.0	76,404	58.1	79,266	56.8	77,425	56.7	77,246	54.2	73,841
	DIMENSION #4 PLAN	то уоте	E AND W	HO SELF	WANT FO	R PRESIDI	ENT				
	Base - Plan to Vote	100.0	76,404	100.0	79,266	100.0	77,425	100.0	77,246	100.0	73,841
	McGovern Nixon Undecided		31,692 42,219 2,493	40.6 51.4 8.0	32,207 40,761 6,298	41.2 53.9 4.9	31,876 41,720 3,829	27.6 54.1 18.3	21,318 41,800 14,128	23.5 55.0 21.5	17,364 40,635 15,842
*	DIMENSION #5	PLAN TO	VOTE F	OR							
	McGovern Nixon Undecided*	44.5 52.1 3.4	34,014 39,792 2,598	38.1 50.2 11.7	30,225 39,799 9,242	42.2 51.4 6.4	32,676 39,815 4,934	23.6 54.6 22.0	18,243 42,206 16,797	22.5 51.5 26.0	16,613 38,040 19,188
	Points and Number Nixon over McGovern	+7.6	+5,778	+12.1	+9,574	+9.2	+7,139	+31.0	+23,963	+29.0	+21,427

This is a Copyright Report with a 72 Hour Exclusive for One TV Station In Each SINDLINGER & COMPANY, INC. --- Harvard and Yale Avenues in

.

· · · ·

ICAL CONFIDENCE NATIONWIDE UST 24, 1972 CONDUCTED BY RE, PENNSYLVANIA 19081

Ï

SPACE FOR TV STATIONS TO FILL TELEPHONED FIGURES EACH TUESDAY AND FRIDAY

4

		~							
39A 286, 287 in #18	Cumulative 35 thru 39A	40 in #19	,	4] in #19		Cumulat 35 thru 4 in #19	1	42	
200, 207 10 #10	288, 289 in #18								
2,255	11,728	1,295							
['] FRI — August 11 THURS— August 17	FRI – July 14 THURS– August 17		August 18 August 21		ugust 22 -August 24	FRI- Ju THURS-A	ly 14 ugust 24		gust 25 gust 28
Clark Reports On North Vietnam Visit	First 35 Days		epublican ntion			First 42	2 Days	Post-Re Convent	epublican tion
Percent Number (000)	Percent Number (000)	Percent	Number (000)	Percent	Number (000)	Percent	Number (000)	Percent	Number (000)
100.0 136,329	100.0 136,239	100.0	126 220	100.0	136,329	100.0	136,329	100.0	
	100.0 130,239		136,329	100.0	130,329	100.0	130,329		
24.1 32,864 50.9 69,414	<u>26.2</u> <u>35,698</u> 50.6 <u>68.917</u>	23.0	31,362	21.8	29,698	25.6	34,886	22.8	
50.9 69,414 25.0 34,051	50.6 68.917 23.2 31,714	<u>51,5</u> 25,5	70,183	55,5 22,7	75,631 31,000	_ 51.0 23.4	69,502 31,941	$\frac{55}{21} \frac{8}{4}$	
20.8 28,391 49.6 67,678	23.2 31,610 51.0 69,504	<u>20.5</u> 50.4	<u>27,988</u> 68,730	21,7	29,603 68,988	_22.8 50.9	31,138 69,393	<u>22.9</u> 50 4	
29.6 40,260	25.8 35,215	29.1	39.611	27.7	37,738	26.3	35,798	26.7	
9.8 13,422	18.4 25,040	9.7	13,156	9.2	12,521	16.9	23,076	10.0	
64.7 88,226 25.5 34,681	60.7 82,725 20.9 28,564	<u>68.1</u> 22.2	92,811 30,362	70.6 20.2	96,231	62.1 21.0	84,603 28,650	66.1	
20.0 04,001	20.9 28,564	££,£	30,302	£0.2	27,577	- 21.0	20,000	33.9	
56.6 77,210	56.3 76,788	55,4	75,481	57.2	77,965	56.3	76,747	56-9	
100.0 77,210	100.0 76.788	<u>] 100.0</u>	75,481	100.0	77,965	100.0	76,747	100.0	
24.9 19,248	33.9 26,009	24.4	18,421	22.4	17,458	32.2	24,712	23.0	1
53.4 41,228 21.7 16,734	54.0 41.452	54.4	41,036	55.7	43,420	_ 54.1	41,552	56.2	
21.7 16,734	12.1 9,327	21.2	16.024	21.9	17,087	13.7 ·	10,483,	20.8	
25.6 19,732	34.0 26,099	23.4	17,684	22.9	17,868	32,2	24,747	23.8	
52.8 40,737 21.6 16,741	52.0 39,952	52.3	39,461	55,1	42,963	52.3	40,116	55.4	
21.6 16,741	14.0 13,853	24.3	18,336	22.0	17,134	15.5	11,884	20.8	
+27.2 +21,005	+18.0 +13,853	+28.9	21,777	+32.2	+25,095	+20.1	+15,369		!!

Market

Market Swarthmore, Pennsylvania 19081 --- 215 --- Ki. 4-8260

- **K**

SUMMARY OF CONTINUOUS AND DAILY POLITICAI INTERVIEWING FROM JULY 14 THROUGH AUGUST SINDLINGER & COMPANY, INC. OF SWARTHMORE, I

									1		
Survey Number	35		36A		Cumulative 35 thru 36	A	37		38		
Report Page Reference For Data By Sex	226, 227	in #16	270, 271		238, 239		272, 273		274, 275		
Sample Size	4,103		2,257		6,360		1,224		1,889		
Dates of Nationwide Interviewing		- July 14 - July 26		TUE July 25 FRI MON July 31 MON		uly 14 uly 31		Ausust 1 August 4	SAT – A THURS– A		
Major Event	Eagleton vealed Ju	Illness Re- ly 25	Eagleton On July 3	ton Withdrawl While Eagleton Was Ny 31 VP Candidate		Search On President	For Vice	Shriver Is N President	ow Vice		
	Percent	Number (000)	Percent	Number (000)	Percent	Number (000)	Percent	Number (000)	Percent	Number (000)	
DIMENSION #6DO N	UT PLAN	LTO VOTE									
Base - Do Not Now Plan to Vote Among All Adults	100.0	59,925	100.0	57,063	100.0	58,904	100.0	59,083	100.0	62,488	
SELF CHOICE	•		-		Name of the						
McGovern Nixon Undecided*	8.2 46.2 45.6	4,928 17,707 27,290	14.4 53.5 32.1	8,237 30,539 18,287	11.7 45.5 42.8	6,894 26,782 25,228	17.8 48.6 33.6	10,524 28,718 19,841	22.2 45.0 32.8	13,896 28,113 20,479	
DIMENSION #7FIRS	I T TIME V	ÓTERS	1								
A. Number of First Time Voters Who Have Choice or Are Considering Voting						- 17,497					
B. Base - Total Self-Interviewed Who Plan to Vote in November					100.0	77,425					
C. First Time Voters.		•			18.6	14,421					
D. Former Voters					81.4	63,004					
C. Base - First Time Voters Who Plan to Vote For					100.0	14,421					
McGovern Nixon Undecided*					52.0 34.1 13.9	7,493 4,913 2,015					
D. Base - Former Voters Who Plan To Vote For					100.0	63,004					
McGovern Nixon					40.0 55.4 4.6	25,183 34,902 2,919					

This is a Copyright Report with a 72 Hour Exclusive for One TV Station In Each Market SINDLINGER & COMPANY, INC. --- Harvard and Yale Avenues in Swarthmore, Penn

~

· · · ·

CONFIDENCE NATIONWIDE 24, 1972 CONDUCTED BY ENNSYLVANIA 19081

SPACE FOR TV STATIONS TO FILL TELEPHONED FIGURES EACH TUESDAY AND FRIDAY

-

.

· · · ·

٠

EININS	LVANI	4 19001		IELE	THUNE	J FIGUN		UESDAI		-	× ×	
9A		Cumula 35 thru		40		41		Cumulat 35 thru		42	-	_
6, 287 iı	n #18											
,255		11,728		1,295		,	969	13,9	992			
	August 11 August 17		July 14 August 17		gust 18 Igust 21		August 22 S-August 24	FRI- Ju THURS-A	ly 14 Mugust 24	FRI-Aug MON-Aug		
lark Rep lorth Vie	orts On tnam Visit	First 35	Days	Pre-Re Conven	publican tion		publican ntion 21-23	First 4	2 Days	Post-Re Convent	epublican tion	_
Percent	Number (000)	Percent	Number (000)	+ Percent	Number (000)	Percent	Number (000)	Percent	Number (000)	Percent	Number (009)	
100.0	59,119	100.0	59,541	100.0	60.848	100.0	58,364	_100.0	59,582	100,0		
23.0 47.7 29.3	13,617 28,186 17,316	<u>16.3</u> _46.1 37.6	• 9,689 27,465 22,387	21.8 48.8 	13.259 29.676 17.913	21.0 55.2 23.8	12,239 32,211 13,914	17.1 47.0 35.9	10,202 27,998 21,382	22.4 55.3 22.3		
·	14,876		16,289		17,148		17,202 _	- *	16,880 _.		84	
100.0	77,210	_ 100.0	76,788	100.0	75,481	100.0	77,965 _	_ 100.0	76,747	100.0	77,6	<u>89</u>
19.3	14,876	18.8	14,455	19.9	15,055	20.4	15,901	19.1	14,611	20.0		
80.7	62,334	81.2	62,333	80.1	60,426	79.6	62,064 _	- 80.9	62,136	80.0		
100.0	14,876	100.0	14,455	100.0	<u>15,055</u>	100.0	15,901	100.0	14,611	_100.0		
, 45.6 38.2	6,784 5,690	<u>49.5</u> 36.2	7,162	44.0	6,627 5.471	27.5	4,379_ 4,943_	47.4	6,921 5,238	36.4		
16.2	2,402	14.3	2,058	<u> </u>	2,957	42.4	6,579	<u> </u>	2,452	25.2		
100.0	62,334	_ 100.0	62,333	100.0	60,426	100.0	62,064	100.0	62,136	100.0	1 e	
20.8 56.2	12,948 35,047	<u>24.7</u> 45.2	18.937 34.717	<u>18.3</u>	<u>11,057</u> 33,990	21.7	-	28.7 56.1	17,826 34,878	20.7		
23.0	14,339	30.1	8,679	25,5	15,379	17.0		<u> </u>	9,432	$\frac{39.0}{19.7}$		
						ł						1

ı

sylvania 19081 --- 215 --- Ki. 4-8260

,

SHEET #1

SINDLINGER'S DIMENSION CONCEPT ON POLITICS

•

SUMMARY OF CONTINUOUS AND DAILY POLITIC INTERVIEWING FROM JULY 14 THROUGH AUGU SINDLINGER & COMPANY, INC. OF SWARTHMOR

		-				•			
Survey Number	35	36A		Cumulative 35 thru 36A		37		38	
Report Page Reference For Data By Sex	226, 227 in #1	6 270, 271	270, 271 238, 239			272, 273	in #17	274, 275	n #17
Sample Size	4,103	2,257		6,360		1,224		1,889	
Dates of Nationwide Interviewing	FRI — July WED — July		- July 25 - July 31	FRI – Ju MON – Ju	iiy 14 ily 31				
Major Event	Eagleton Illnes vealed July 25	Re- Eagletor On July	n Withdrawl 31	While Eaglet VP Candida		Search Or President	For Vice	Shriver Is N President	low Vice
	Percent Nun (000		Number (000)	Percent	Number (000)	Percent	Number (000)	Percent	Number (000)
DIMENSION #1 WHO	SELF WANT	I TO BE ELEC	TED AS N	XT PRESI	DENT				
Base - All Adults			105 000						
18 and older	100.0 136,		136,329	100.0	136,329	100.0	136,329	100.0	136,329
McGovern Nixon Undecided*	28.6 38, 49.5 67, 21.9 29,	499 51.6	38,462 70,338 27,529	28.4 50.2 21.4	38,770 68,502 29,057	23.4 51.7 24.9	31,841 70,516 33,972	22.9 50.4 26.7	31,259 68,749 36,321
DIMENSION #2WHO	THINK OTHE	RS WANT							
McGovern Nixon Undecided*	24.3 33, 50.9 69, 24.8 33,	374 54.1	33,843 73,722 28,764	24.5 52.0 23.5	33,423 70,912 31,994	22.3 51.8 25.9	30,352 70,555 35,422	22.1 48.6 29.3	30,145 66,271 39,823
DIMENSION #3WHO	1	l l							,
NcGovern Nixon Undecided*	25.2 34, 55.3 75, 19.5 26,		33,813 77,901 24,615	25.1 55.9 19.C	34,184 76,255 25,890	11.9 65.5 22.6	16,169 89,316 30,754	10.2 68.7 21.1	13,857 93,702 28,770
Registered and Plan to Vote in November .	56.0 76,	404 58.1	79,266	56.8	77,425	56.7	77,246	54.2	73,841
DIMENSION #4PLAN	TO VOTE A	ND WHO SEL	F WANT FO	R PRESIDE	NT				
Base - Plan to Vote	100.0 76,	404 100.0	79,266	100.0	77,425	100.0	77,246	100.0	73,841
McGovern Nixon Undecided	55.3 42,	692 40.6 219 51.4 493 8.0	32,207 40,761 6,298	41.2 53.9 4.9	31,876 41,720 3,829	27.6 54.1 18.3	21,318 41,800 14,128	23.5 55.0 21.5	17,364 40,635 15,842
DIMENSION #5WHO	PLAN TO VO	TE FOR							
McGovern Nixon Undecided*	52.1 39,	014 38.1 792 50.2 598 11.7	30,225 39,799 9,242	42.2 51.4 6.4	32,676 39,815 4,934	23.6 54.6 22.0	18,243 42,206 16,797	22.5 51.5 26.0	16,613 38,040 19,188
Points and Number	ĺ							1	•

This is a Copyright Report with a 72 Hour Exclusive for One TV Station In Each ! SINDLINGER & COMPANY, INC. --- Harvard and Yale Avenues in S

. . . .

CAL CONFIDENCE NATIONWIDE ST **28,**1972 CONDUCTED BY E, PENNSYLVANIA 19081

SPACE FOR TV STATIONS TO FILL TELEPHONED FIGURES EACH TUESDAY AND FRIDAY

_									
	Cumulative 35 thru 39A	40 in #1	a	4]		35 thru 4	1	42	
¥18	288, 289 in #18)n #1	7	IN #17		10 #12			
	11,728	1,298	j						
ugust 11 ugust 17	FR1 — July 14 THURS— August 17								igust 25 igust 28
ts On am Visit	First 35 Days						2 Days	Post-R Conven	epublican tion
Number (000)	Percent Number (000)	Percent	Number {000}	Percent	Number (000)	Percent	Number (000)	Percent	Number (000)
136,329	100.0 136,239	100.0	136,329	100.0	136,329 _	100.0	136,329	100.0	136, 329
32,864	26.2 35,698	23.0	31.362	21.8	29,698	25.6	34,886	22.8	31.055
69,414	50.6 68.917	51,5	70,183	55.5	75,631	51.0	69,502	55.8	76,114
34,051	23.2 31,/14	25,5	34,784	22.7	31,000	_23.4	31,941	21.4	29.160
28,391	23.2 31,610	20.5	27,988	21.7	29,603	22.8	31,138	22.9	31,277
									68,684 36,368
40,200	23.0 33,215	29,1	39.611		31,130	_ 20.3	33,730	20:/	30,300
13,422	18.4 25,040	9.7	13,156	9.2	12,521	16.9	23,076	10.0	13,674
								66.1	90.050
	20.5 20,504				27,577	21,0	20,000	33.9	32,605
77,210	56.3 76,788	55,4	75,481	57.2	77,965	56.3	76,747	56.9	77,639
77 210	100 0 76 788	. 100.0	75.481	100.0	77.965	100.0	76,747	100 0	77.639
						L			
						-			17,894
16,734	12.1 9,327	21.2	16.024	21.9	17,087	13.7	10,483	20.8	16,111
19,732	34.0 26,099	23,4	17,684	22.9	17,868	32.2	24,747	23.8	18,516
40,737	52.0 39,952	52.3	39,461	55,1	42,963	52.3	40,116	55.4	43,002
10,741	14.0 13,853		18,336	22.0	17,134	- 15.5	11,884	20.8	16,121
21,005	+18.0 +13,853	+28.9	21,777	+32.2	+25,095	+20.1	+15,369		
	Igust 11 Igust 17 is On mr Visit Jumber (000) 136,329 32,864 69,414 34,051 28,391 57,678 40,260 13,422 88,226 34,681 	35 thru 39A 18 288, 289 in #18 11,728 Igust 11 FR1 - July 14 Igust 17 FR1 - July 14 Igust 17 First 35 Days Womber Percent Number (000) 136,329 100.0 136,239 32,864 26.2 35,698 69,414 50.6 68.917 34,051 23.2 31,610 67,678 40,260 25.8 35,215 13,422 18.4 25,040 88,226 60.7 82,725 34,681 20.9 28,564 77,210 56.3 76,788 77,210 56.3 76,788 77,210 56.3 76,788 77,210 56.3 76,788 77,210 100.0 76,788 77,210 56.3 76,099 19,732 34.0 26,099 40,737 52.0 39,952 16,741 14.0 13,853	35 thru 39A 40 18 288, 289 in #18 11,728 1,296 11,728 1,296 11,728 1,296 11,728 1,296 11,728 1,296 11,728 1,296 11,728 1,296 11,728 1,296 11,728 1,296 11,728 1,296 11,728 1,296 11,903 FR1 - July 14 FR1 - HURS - August 17 MON- 9000 Percent Number (000) Percent (000) 136,329 100.0 136,239 100.0 32,864 26.2 35,698 23.0 52,864 26.2 35,698 23.0 57,678 51.0 68,917 51.5 28,391 23.2 31,610 20.5 51.0 69,504 50.4 50.4 40,260 25.8 35,215 29.1 13,422 18.4 25,040 9.7 88,226 60.7 82,725 68.1 60.7 8	35 thru 39A 40 18 288, 289 in #18 11,728 1,295 igust 11 FRI – July 14 rigust 17 FHI – July 14 rigust 17 FRI – August 17 is On First 35 Days Aumber Percent Number 0000 Percent Number 0000 136,329 100.0 136,239 100.0 136,239 100.0 136,329 100.0 136,239 100.0 136,329 100.0 136,329 100.0 136,239 100.0 136,239 100.0 136,329 100.0 136,239 100.0 136,239 100.0 136,239 23.2 31,512 23.2 31,714 25.5 34,784 28,391 23.2 23.2 31,610 25.8 35,215 29,1 39 611 13,422 18.4 25,040 9,7 25.4 75,48	35 thru 39A 40 41 18 288, 289 in #18 in #19 in #19 11,728 1,296 igust 11 FRI — July 14 THURS— August 17 FRI-August 18 MON-August 21 TUE-A THURS igust 17 First 35 Days Pre-Republican Convention Percent Mumber 000) Percent Number (000) Percent Number (000) Percent 136,329 100.0 136,239 100.0 136,329 100.0 136,329 136,329 100.0 136,239 100.0 136,329 100.0 136,329 100.0 136,329 100.0 136,239 100.0 136,329 100.0 136,329 100.0 136,329 100.0 136,239 100.0 136,329 100.0 21.8 136,329 100.0 136,239 100.0 136,329 100.0 22.7 28,91 23.2 31,714 25.5 34.764 22.7 23.8 13,422 18.4 25,040 9.7 13,16	35 thru 39A 40 41 18 288, 289 in #18 in #19 in #19 11,728 1,295 rgust 11 FRI - July 14 FRI-August 18 TUE-August 22 rgust 17 THURS-August 17 MON-August 21 THURS-August 24 rs On First 35 Days Pre-Republican FMON Aumber 0000 Percent Number Percent Number Oon 136,329 100.0 136,239 100.0 136,329 100.0 136,329 32,864 26.2 35,698 23.0 31,382 21.8 29,698 59,414 50.6 68.917 51.5 70,183 55.5 75,631 34,061 23.2 31,610 20.5 27,988 21.7 29,603 40,260 25.8 35,215 29,1 38,611 27.7 37,738 13,422 18.4 25,040 9.7 13,156 9.2 12,521 88,226 60.7 62,725 68,11 92,811<	35 thru 39A 40 41 Cumber in #19 Cumber in #19 18 286, 289 in #18 in #19 in #19 in #19 in #19 11,728 1,295 1,295 TUE-August 22 THURS-August 21 FRI-August 22 THURS-August 24 FRI-Ju THURS-August 24 FRI-Ju THURS-August 24 as On wr Visit First 35 Days Pre-Republican Convention Percent Number (000) 136,329 100.0 136,329 100.0 136,329 100.0 136,329 100.0 136,329 100.0 23,64 26,2 35,698 23.0 31,362 21.8 29,608 25.6 51.0 51.5 71,83 56.5 75,631 51.0 23,44 27,678 51.0 69,504 50.4 68,730 50.6 68,988 50.9 13,422 18,4 25,040 9.7 13,156 9.2 12,521 16.9	35 thro 39 A 40 41 10 11 18 288, 289 in #18 in #19 in #19 in #19 in #19 18 11,728 7,295 in #19 in #19 in #19 ingust 11 FRI – July 14 THURS– August 17 FRI – August 18 MOM-August 21 TUE-August 22 THURS–August 24 FRI – July 14 THURS–August 24 is 0n First 35 Day: Pre-Republican Convention First 42 Days iumber Percent Number Percant Number 0000 136,329 100.0 136,329 100.0 136,329 100.0 136,229 100.0 136,329 100.0 136,329 122,231,714 25,6 34,264 22.7 31,000 23.4 23,2 31,610 20.5 27,988 21.7 29,603 22.8 51.0 69,504 50.4 68,230 50.6 68,988 50.9 69,333 77,710 56.3 76,788 55.4 75,481 57.2 77,965 56.3	35 thru 39A 40 41 Cum I at IVe in #19 42 18 286, 289 in #18 in #19 in #11 in #19 in #11 i

,

Market warthmore, Pennsylvania 19081 --- 215 --- Ki. 4-8260

- OVER -

•

*

SHEET #2

5

SUMMARY OF CONTINUOUS AND DAILY POLITICAL (INTERVIEWING FROM JULY 14 THROUGH AUGUST 28 SINDLINGER & COMPANY, INC. OF SWARTHMORE, PE

35		36A		Cumulative 35 thru 36	4	37		38		394
226, 227	in #16	270, 271		238, 239		272, 273		274, 275		286,
4,103		2,257		6,360		1,224		1,889		2,2
						TUE Ausust 1 FRI August 4				FRI TH
						Search On President	n For Vice	Shriver Is N President	ow Vice	Cla Nio
Percent	Number (000)	Percent	Number (000)	Percent	Number (000)	Percent	Number (000)	Percent	Number (000)	Р
DT PLAN	TO YOTE								I	
100.0	59,925	100.0	57,063	100.0	58,904	100.0	59,083	100.0	62,488	
•				-						
8.2 46.2 45.6	4,928 17,707 27,290	14.4 53.5 32.1	8,237 30,539 18,287	11.7 45.5 42.8	6,894 26,782 25,228	17.8 48.6 33.6	10,524 28,718 19,841	22.2 45.0 32.8	13,896 28,113 20,479	
I I TIME V	OTERS	l								
					- 17,,497		•			-
				100 n	77 425					
	*			18.6	14,421					
				81.4	63,004					
				100.0	14,421					
				52.0 34.1 13.9	7,493 4,913 2,015					
				100.0	63,004					
				40.0 55.4	25,183 34,902 2,919				٠	
	226, 227 4,103 FRI	226, 227 in # 16 4,103 FRI - July 14 WED - July 26 Eagleton Illness Re- vealed July 25 Percent Number (000) OT PLAN TO VOTE 100.0 59,925 8.2 4,928 46.2 17,707 45.6 27,290 TIME VOTERS	226, 227 in #16 270, 271 4,103 2,257 FRI - July 14 TUE WED - July 26 MON Eagleton Illness Revealed July 25 Eagleton On July 3 Percent Number (000) Percent 100.0 59,925 100.0 8.2 4,928 14.4 46.2 17,707 53.5 45.6 27,290 32.1 TIME VOTERS Image: Non-State State S	226, 227 in # 16 270, 271 4,103 2,257 FRI - July 14 TUE - July 25 WED - July 26 MON - July 31 Eagleton Illness Revealed July 25 Eagleton Withdrawl On July 31 Percent Number (000) Percent Number (000) DT PLAN TO YOTE 100.0 57,063 100.0 59,925 100.0 57,063 * 8.2 4,928 14.4 8,237 45.6 27,290 32.1 18,287 TIME VOTERS TIME VOTERS 100.0 100.0	35 36A 35 thru 36A 226, 227 in #16 270, 271 238, 239 4,103 2,257 6,360 FRI - July 14 TUE - July 25 WED - July 26 MON - July 31 Eagleton Illness Revealed July 25 Eagleton Withdrawl On July 31 While Eagleton Withdrawl On July 31 Percent Number (000) Percent Number (000) Percent 010.0 59,925 100.0 57,063 100.0 • 8.2 4,928 14.4 8,237 11.7 46.2 17,707 53.5 30,539 42.8 TIME VOTERS 100.0 57,063 100.0 100.0 18.6 81.4 8,237 41.4 8,237 42.8 TIME VOTERS 100.0 18.6 81.4 31.4 31.4 100.0 18.6 81.4 100.0 34.1 31.3 100.0 52.0 34.1 31.3 31.3	35 36A 35 thru 36A 226, 227 in ±16 270, 271 238, 239 4,103 2,257 6,360 FRI - July 14 TUE - July 25 MED - July 26 FRI - July 13 Eagleton Illness Revealed July 25 Eagleton Withdrawl On July 31 While Eagleton Was VP Candidate Percent Number (000) Percent Number (000) Percent Number (000) Percent Number (000) 01 100.0 57,063 100.0 58,904 8.2 4,928 14.4 8,237 11.7 6,894 46.2 17,707 53.5 30,539 45.5 26,782 45.6 27,290 32.1 18,287 42.8 25,228 TIME VOTERS	35 36A 35 thru 36A 37 226, 227 in #16 270, 271 238, 239 272, 273 4,103 2,257 6,360 1,224 FR1 - July 14 TUE - July 25 FR1 - July 14 WED - July 26 MON - July 31 FR1 - July 14 Eagleton Illness Revealed July 25 Eagleton Withdrawl On July 31 While Eagleton Was VP Candidate Search Or President Percent Number (000) Percent Number (000) Percent (000) Percent (000) DT PLAN TO VOTE 100.0 57,063 100.0 58,904 100.0 * 8.2 4,928 14.4 8,237 11.7 6,894 17.8 46.2 17,707 53.5 30,539 11.7 6,894 17.8 46.2 17,707 32.1 18,287 11.7 6,894 17.8 100.0 57,903 32.1 18,287 11.7 6,894 16.6 TIME VOTERS	35 36A 35 thru 36A 37 226, 227 in ± 16 270, 271 238, 239 272, 273 4.103 2,257 6,360 1,224 FR1 - July 12 TUE - July 25 FR1 - July 14 TUE - Ausust 1 FWD - July 26 TUE - July 21 FR1 - July 14 TUE - Ausust 1 Eagleton llness Revealed July 25 Eagleton Withdrawl On July 31 While Eagleton Was VP Candidate Search On For Vice Percent Number (000) Percent Number (000) Percent Number (000) DT PLAN TO VOTE 100.0 57,063 100.0 58,904 100.0 59,083 • 14.4 8,237 45.5 11.7 6,894 17.8 10,524 • 14.4 8,237 45.5 11.7 6,894 17.8 10,524 • 14.4 8,237 45.5 11.7 6,894 17.8 10,524 • 100.0 77,425 18.6 14,46 28,718 • 100.0 77,425 18.6 14,	35 36A 35 thru 36A 37 38 226, 227 in #16 270, 271 238, 239 272, 273 274, 275 4,103 2,257 6,360 1,224 1,889 FRI - July 14 TUE - July 25 FRI - July 31 TUE - Ausust 1 SAT - Ausust 1 - Ausust 1	35 36A 35 thru 26A 37 38 226, 227 in ±16 270, 271 238, 239 272, 273 274, 275 4.103 2,257 6,360 1,224 1,889 FR1 - July 14 TUE - July 25 FR1 - July 31 FR1 - July 26 MON - July 25 FR1 - July 31 Eagleton IIIness Revealed July 25 Eagleton Withdrawi While Eagleton Was VP Candidate Search On For Vice President Percent Number (000) Percent Number (000) Percent Number (000) 010.0 59, 925 100.0 57, 063 100.0 58, 904 100.0 59, 083 100.0 59, 925 100.0 57, 063 110.0 58, 904 17.8 10, 524 8.2 4, 928 14.4 8, 237 32.1 11.7 6, 894 17.8 10, 524 45.5 26, 720 32.1 18, 287 45.5 26, 782 45.6 28, 718 100.0 59, 925 100.0 57, 063 100.0 77, 425 33.6 19, 841 32.8 20, 479 11ME VOTERS 100.0 17, 497 100.0 17, 497 10.4 10.0 10.0<

This is a Copyright Report with a 72 Hour Exclusive for One TV Station In Each Market SINDLINGER & COMPANY, INC. --- Harvard and Yale Avenues in Swarthmore, Pennsy

- .

ONFIDENCE NATIONWIDE ,1972 CONDUCTED BY NNSYLVANIA 19081

SPACE FOR TV STATIONS TO FILL TELEPHONED FIGURES EACH TUESDAY AND FRIDAY

11101		-								_		
		Cumula 35 thru	-	40		41		Cumulat 35 thru		42		
287 ir	#18											
5		11,728		1,295		9	969	13,9	992			
	August 11 August 17	FRI THURS	July 14 5 August 17		igust 18 igust 21		August 22 S-August 24	FRI- Ju THURS-A	ily 14 Nugust 24		gust 25 gust 28	
	orts On tnam Visit	First 3		Pre-Re Conven	publican tion		publican ntion 21-23	First 4	2 Days	Post-R Conven	epublican tion	
rcent	Number (000)	Percent	Number (000)	Percent	Number (000)	Percent	Number (000)	Percent	Number (000)	Percent	Number (0 09)	
0.0	59,119	100.0	59,541	100.0	60.848	_100.0	58,364	100.0	59,582	100.0	58,690	
			•				40.000	13.1	10,202	22.4	10.141	
3.0 7.7 9.3	13,617 28,186	<u>16.3</u> _46.1	9,689	21.8 	13.259 29.676	21.0 55.2	12,239 32,211	17.1 47.0	27,998	22.4 55.3	13,161 32,481	
9.3	17,316		22,387		17,913	23.8	13,914	_ 35.9	21,382	22.3	13,048	
					:					•	,	
	14,876		16,289		17,148		17,202	_ ·	16,880		17.184	
			1									
00.0	77,210	100.0	76,788	100.0	75,481	100.0	77,965	100.0	76,747	100.0	77,639	
19.3	14,876	18.8	14,455	19.9	15,055	20,4	15,901	19.1	14,611	20.0	15,528	
80.7	62,334	81.2	62,333	80.1	60,426	79.6	62,064	80.9	62,136	88.6	62,111	
					,	F			U2,100			
00.0	14,876	100.0	14,455	100.0	. 15,065	100.0	15,901	100.0	14,611	_100.0	15,528	
45.6	6,784	49.5	7,162	44.0	6,627	27.5	4,379	47,4	6,921	36,4	5,656	
38.2 16.2	5,690 2,402	36.2 14.3	5,235	36.3	5.471 2,957	31.1 42.4	4,943_ 6,579 -	35.8	5,238	38.4	5,964	
						42.4	0,579-	16.8	2,452			
00.0	62,334	100.0	62,333	100.0	60,426	⁻ 100.0	62,064	100.0	62,136	100.0	62,111	
	12,948	24.7		18.3	11,057	21.7	13,489	28.7	17,826	20.7	12,860	-
20.8 56.2 23.0	35,047	45.2	34.717	56.2	33,990	61.3	38,020	56.1	34,878	59.6	39,038	
×3.0	14,339		8,679	25,5	15,379	17.0	10,555	- 15.2	9,432	19.7	12,213	+
									-			-

÷

vania 19081 --- 215 --- Ki. 4-8260

- OVER -

·** •

	5. NO OPINION	98	7.4	10058	36	5.7	3132	02	່ ສຸບ	0320
	REGISTERED AND PLAN TO VOTE IN NOVEMBER	755	56.9	77639	371	58.5	38458	384	55.5	39181
D.	FOURTH DIMENSION									
	BASEPLAN TO VOTE IN NOVEMBER	755	100.0	77639	371	100.0	38458	384	100.0	39181
	WHO SELF MOST WANT TO SEE ELECTED IF ELECTION WERE HELD TODAY AMONG ADULTSFIRST DIMENSIONWHO ARE REGISTERED AND PLAN TO VOTE IN NOVEMBER.									
	1. McGOVERN	174	23.0	17894	86	23.2	8915	88	22.9	8979
	2. NIXON	424	56.2	43634	228	61.5	23635	196	51.0	19999
	3. OTHER		.0			.0			.0	
	4. DO NOT KNOW YET	107	14.1	10974	35	9.4	3628	72	18.8	7346
	5. NO OPINION	50	6.6	5138	22	5.9	2281	28	7.3	2857
				- OVE	R -					

٠

•

+

`

٠

.

►

BLE 1	Sample	TOTAL %	Proj.	Sample	MALE %	Proj.	Samp]e	FEMALE	Proj.
	<u>o unpri c</u>	~	(000)	Jumpre	~~~~~~~~~~~~~~~~~~~~~~~~~~~~~~~~~~~~~~~	(000)	<u>o'anp re</u>		(000)
SEALL ADULTS IN 48 ATES 18 YEARS & OLDER	1326	100.0	136329	• 634	100.0	65721	692	100.0	70608
FIRST DIMENSION WHO SELF MOST WANT TO SEE ELECTED PRESIDENT IF THE ELECTION WERE BEING HELD TODAY.				,					
1. McGOVERN	302	22.8	31055	148	23.3	15342	154	22.3	15713
2. NIXON	740	55.8	76114	374	59.0	38769	366	52.9	37345
3. OTHER	2	.2	207	2	.3	207		.0	
4. DO NOT KNOW YET	173	13.0	17756	64	10.1	6634	109	15.8	11122
5. NO OPINION	109	8.2	11196	46	7.3	4768	63	9.1	6428
SECOND DIMENSION WHO THINK MOST OTHER PEOPLE WANT AS THEIR NEXT PRESIDENT.	20.4	20.0	-1077	150	05.1	16400	145	01.0	14705
1. McGOVERN	304	22.9	31277	159	25.1	16482	145	21.0	14795
	668	50.4	68684	323	50.9	33482	345	49.9	35202
	210	.0	00000	00	.0	0527	100	.0	19056
	218	¥6.4	22393	92	14.5	9537	126	18.2	12856
	136	10.3	13975	60	9.5	6220	76	11.0	7755
THIRD DIMENSION WHO THINK WILL ACTUALLY BE ELECTED IN NOVEMBER.									
1. McGOVERN	133	10.0	13674	64	10.1	6634	69	10.0	7040
2. NIXON	875	66.1	90050	473	74.6	49032	402	58.1	41018
3. OTHER		.0			.0			.0	

1

1

4. DO NOT KNOW YET.... 220 16.5 22547

- - - - - *

 - •
 - - .

159 23.0 16224

61 9,6 6323

4.	DO NOT KNOW YET	66	11.6	6781	29	11.0	3006	37	12.0	3775
5.	NO OPINION	59	10.3	6059	24	9.1	2488	35	11.4	3571

.

.

÷

· ·

		TOTAL			MALE			FEMALE	
TABLE 1 #42	Sample	07 /2	Proj. (000)	Sample	6/ /)	Proj. (000)	Sample	0/ ;2	Proj. (000)
BASEALL ADULTS IN 48 STATES 18 YEARS & OLDER	1326	100.0	136329	634	100.0	65721	692	100.0	70608
NEW FIRST VOTERS	151	11.4	15528	74	11.7	7671	77	11.1	7857
NEW FIRST TIME VOTERS WHO ARE REGISTERED OR PLAN TO REGISTER AND PLAN TO VOTE IN NOVEMBER	151	100.0	15528	74	100.0	7671	77	100.0	7857
1. McGOVERN	55	36.4	5656	27	36.5	2799	28	36.4	2857
2. NIXON	58	38.4	5964	28	37.8	2903	30	39.0	3061

SINDLINGER & COMPANY TELEVISION POLITICAL NETWORK

Alburguergue, N.M.	KOAT-TY	Houston, Texas	KTRK-TV	Providence, Roles,	WPRI-TV
Altoons, Pa	WFBG-TV	Jacksonville, Fla	WTLV	Roanoka, Va	WSLS-TV
Amorillo, Tem	KGNC-TY	Milwaukes, Wise	WISN-TV	Sacremento, Cal.,	KCRA-TY
Binghampton, N.Y.		Minneopolis, Minne	KSTP-TV	Seattle, Washe	KOMO-TV
Buffale, N.Y		Mobile, Ala	WKRG-TY	Shreveport, Las	KTAL-TV
Charleston, W.Va.	WCHS-TV	New Haven, Conne.	WTNH	Spokane, Wash	KREM.TV
Chicses, Ill.		New Orleans, La .	WDSU-TY	Springfield, Mos	KYTV
Denver, Colos	KOA-TY	New York, N.Y.	THEW	Tampa, Flas	WFLA-TY
Duluth, Minne		Orlando, Flaurer	WFTV	Taleda, Ohia	WTOL
Durham, N.C	WTYD	Philadelphia, Pa.	WPVI-TV	Topeka, Kansson	WBW-TV
Fort Wayne, Inder .	WKIG-TV	Portland, Ore	KATU	Tuisa, Okia	KTEW
Freane, Collf	KESN-TY	Portemouth, You	WAVY-TV	Washington, D.C	WMAL-TY
Baston, Masse				Wilkes Barro, Po. +	WNEP-TV

•

4

TA	BLE 1 #42	Sample	TOTAL %	Proj. (000)	Sample	MALE %	Proj. (000)	Samp1e	FEMALE %	Proj. (000)
	SEALL ADULTS IN 48 ATES 18 YEARS & OLDER	1326	100.0	136329	634	100.0	65721	692	100.0	7060 8
PL/	AN TO VOTE	755	56.9	77639	371	58.5	38458	384	55.5	39181
★ E.	FIFTH DIMENSION									
	WHO SELF PLAN TO VOTE FOR PRESIDENT IN NOVEMBERAMONG ADULTS WHO ARE REGISTERED AND QUALIFIED AND PLAN TO VOTE IN NOVEMBER	755	100.0	77639	371	100.0	38458	384	100.0	39181
	1. McGOVERN	180	23.8	18516	92	24.8	9537	88	22.9	8979
	2. NIXON	418	55.4	43002	216	58.2	22391	202	52.6	20611
	3. OTHER		.0			.0			.0	
	4. DO NOT KNOW YET	139	18.4	14277	58	15.6	6012	81	21.1	8265
	5. NO OPINION	18	2.4	1844	5	1.3	518	13	3.4	1326
♣ F.	CTATH DINENCTON									
	SIXTH DIMENSION	******	******		*******	******	********	******	******	******
		<u>Sample</u>			**************************************	******* Male	**************************************	Sample	******* Female	
	*******		, TOTAL	Proj.		MALE	Proj.		Female	Proj.
	TABLE 1 #42 BASEALL ADULTS IN 48	Sample.	TOTAL	Proj. (000)	<u>Sample</u>	MALE %	Proj. (000)	Sample	Female %	Proj. (000)
	TABLE 1 #42 BASEALL ADULTS IN 43 STATES 18 YEARS & OLDER DO NOT PLAN TO VOTE	<u>Sample</u> 1326	TOTAL	Proj. (000) 136329	<u>Sample</u> 634	MALE %	Proj. (000) 65721	Sample 692	FEMALE	Proj. (000) 70608
	TABLE 1 #42 BASEALL ADULTS IN 43 STATES 18 YEARS & OLDER DO NOT PLAN TO VOTE IN NOVEMBER BASENO PLAN TO VOTE	<u>Sample</u> 1326 571	TOTAL 2 100.0 43.1	Proj. (000) 136329 58690	<u>Sample</u> 634 263	MALE 3 100.0 41.5	Proj. (000) 65721 27263	<u>Sample</u> 692 308	FEMALE % 100.0 44.5	Proj. (000) 70608 31427
	TABLE 1 #42 BASEALL ADULTS IN 48 STATES 18 YEARS & OLDER DO NOT PLAN TO VOTE IN NOVEMBER BASENO PLAN TO VOTE IN NOVEMBER WHO SELF MOST WANT TO SEE ELECTED PRESIDENT IF THE ELECTION WERE BEING HELD TODAY BUTDO NOT PLAN TO	<u>Sample</u> 1326 571	TOTAL 2 100.0 43.1	Proj. (000) 136329 58690	<u>Sample</u> 634 263	MALE 3 100.0 41.5	Proj. (000) 65721 27263	<u>Sample</u> 692 308	FEMALE % 100.0 44.5	Proj. (000) 70608 31427
	TABLE 1 #42 BASEALL ADULTS IN 43 STATES 18 YEARS & OLDER DO NOT PLAN TO VOTE IN NOVEMBER BASENO PLAN TO VOTE IN NOVEMBER WHO SELF MOST WANT TO SEE ELECTED PRESIDENT IF THE ELECTION WERE BEING HELD TODAY BUTDO NOT PLAN TO VOTE/DO NOT VOTE	<u>Sample</u> 1326 571 571	100.0 43.1 100.0	Proj. (000) 136329 58690 58690	<u>Sample</u> 634 263 263	MALE 300.0 41.5 100.0	Proj. (000) 65721 27263 27263	<u>Sample</u> 692 308 308	FEMALE 100.0 44.5 100.0	Proj. (000) 70608 31427 31427

.

, ,

٠

.

•